Traffic management

An Engineering Approach to Computer Networking

An example

- Executive participating in a worldwide videoconference
- Proceedings are videotaped and stored in an archive
- Edited and placed on a Web site
- Accessed later by others
- During conference
 - Sends email to an assistant
 - Breaks off to answer a voice call

What this requires

- For video
 - sustained bandwidth of at least 64 kbps
 - low loss rate
- For voice
 - sustained bandwidth of at least 8 kbps
 - low loss rate
- For interactive communication
 - low delay (< 100 ms one-way)
- For playback
 - low delay jitter
- For email and archiving
 - reliable bulk transport

What if...

- A million executives were simultaneously accessing the network?
 - What capacity should each trunk have?
 - How should packets be routed? (Can we spread load over alternate paths?)
 - How can different traffic types get different services from the network?
 - How should each endpoint regulate its load?
 - How should we price the network?
- These types of questions lie at the heart of network design and operation, and form the basis for traffic management.

Traffic management

- Set of policies and mechanisms that allow a network to efficiently satisfy a diverse range of service requests
- Tension is between diversity and efficiency
- Traffic management is necessary for providing Quality of Service (QoS)
 - Subsumes congestion control (congestion == loss of efficiency)

Why is it important?

- One of the most challenging open problems in networking
- Commercially important
 - AOL 'burnout'
 - Perceived reliability (necessary for infrastructure)
 - Capacity sizing directly affects the bottom line
- At the heart of the next generation of data networks
- Traffic management = Connectivity + Quality of Service

Outline

- Economic principles
- Traffic classes
- Time scales
- Mechanisms
- Some open problems

Basics: utility function

- Users are assumed to have a utility function that maps from a given quality of service to a level of satisfaction, or utility
 - Utility functions are private information
 - Cannot compare utility functions between users
- Rational users take actions that maximize their utility
- Can determine utility function by observing preferences

Example

- Let u = S at
 - u = utility from file transfer
 - S = satisfaction when transfer infinitely fast
 - t = transfer time
 - a = rate at which satisfaction decreases with time
- As transfer time increases, utility decreases
- If t > S/a, user is worse off! (reflects time wasted)
- Assumes linear decrease in utility
- S and a can be experimentally determined

Social welfare

- Suppose network manager knew the utility function of every user
- Social Welfare is maximized when some combination of the utility functions (such as sum) is maximized
- An economy (network) is efficient when increasing the utility of one user must necessarily decrease the utility of another
- An economy (network) is envy-free if no user would trade places with another (better performance also costs more)
- Goal: maximize social welfare
 - subject to efficiency, envy-freeness, and making a profit

Example

- Assume
 - Single switch, each user imposes load 0.4
 - A's utility: 4 d
 - B's utility: 8 2d
 - Same delay to both users
- Conservation law
 - \bullet 0.4d + 0.4d = C => d = 1.25 C => sum of utilities = 12-3.75 C
- If B's delay reduced to 0.5C, then A's delay = 2C
 - Sum of utilities = 12 3C
- Increase in social welfare need not benefit everyone
 - A loses utility, but may pay less for service

Some economic principles

- A single network that provides heterogeneous QoS is better than separate networks for each QoS
 - unused capacity is available to others
- Lowering delay of delay-sensitive traffic increased welfare
 - can increase welfare by matching service menu to user requirements
 - BUT need to know what users want (signaling)
- For typical utility functions, welfare increases more than linearly with increase in capacity
 - individual users see smaller overall fluctuations
 - can increase welfare by increasing capacity

Principles applied

- A single wire that carries both voice and data is more efficient than separate wires for voice and data
 - ADSL
 - IP Phone
- Moving from a 20% loaded10 Mbps Ethernet to a 20% loaded 100 Mbps Ethernet will still improve social welfare
 - increase capacity whenever possible
- Better to give 5% of the traffic lower delay than all traffic low delay
 - should somehow mark and isolate low-delay traffic

The two camps

- Can increase welfare either by
 - matching services to user requirements or
 - increasing capacity blindly
- Which is cheaper?
 - no one is really sure!
 - small and smart vs. big and dumb
- It seems that smarter ought to be better
 - otherwise, to get low delays for some traffic, we need to give all traffic low delay, even if it doesn't need it
- But, perhaps, we can use the money spent on traffic management to increase capacity
- We will study traffic management, assuming that it matters!

Traffic models

- To align services, need to have some idea of how users or aggregates of users behave = traffic model
 - e.g. how long a user uses a modem
 - e.g. average size of a file transfer
- Models change with network usage
- We can only guess about the future
- Two types of models
 - measurements
 - educated guesses

Telephone traffic models

- How are calls placed?
 - call arrival model
 - studies show that time between calls is drawn from an exponential distribution
 - call arrival process is therefore Poisson
 - memoryless: the fact that a certain amount of time has passed since the last call gives no information of time to next call
- How long are calls held?
 - usually modeled as exponential
 - however, measurement studies show it to be heavy tailed
 - means that a significant number of calls last a very long time

Internet traffic modeling

- A few apps account for most of the traffic
 - WWW
 - FTP
 - telnet
- A common approach is to model apps (this ignores distribution of destination!)
 - time between app invocations
 - connection duration
 - # bytes transferred
 - packet interarrival distribution
- Little consensus on models
- But two important features

Internet traffic models: features

- LAN connections differ from WAN connections
 - Higher bandwidth (more bytes/call)
 - longer holding times
- Many parameters are heavy-tailed
 - examples
 - ♦ # bytes in call
 - call duration
 - means that a few calls are responsible for most of the traffic
 - these calls must be well-managed
 - also means that even aggregates with many calls not be smooth
 - can have long bursts
- New models appear all the time, to account for rapidly changing traffic mix

Outline

- Economic principles
- Traffic classes
- Time scales
- Mechanisms
- Some open problems

Traffic classes

- Networks should match offered service to source requirements (corresponds to utility functions)
- Example: telnet requires low bandwidth and low delay
 - utility increases with decrease in delay
 - network should provide a low-delay service
 - or, telnet belongs to the low-delay traffic class
- Traffic classes encompass both user requirements and network service offerings

Traffic classes - details

- A basic division: guaranteed service and best effort
 - like flying with reservation or standby
- Guaranteed-service
 - utility is zero unless app gets a minimum level of service quality
 - bandwidth, delay, loss
 - open-loop flow control with admission control
 - e.g. telephony, remote sensing, interactive multiplayer games
- Best-effort
 - send and pray
 - closed-loop flow control
 - e.g. email, net news

GS vs. BE (cont.)

- Degree of synchrony
 - time scale at which peer endpoints interact
 - GS are typically synchronous or interactive
 - interact on the timescale of a round trip time
 - e.g. telephone conversation or telnet
 - BE are typically asynchronous or non-interactive
 - interact on longer time scales
 - e.g. Email
- Sensitivity to time and delay
 - GS apps are real-time
 - performance depends on wall clock
 - BE apps are typically indifferent to real time
 - automatically scale back during overload

Traffic subclasses (roadmap)

- ATM Forum
 - based on sensitivity to bandwidth
 - GS
 - ◆ CBR, VBR
 - ◆ BE
 - ◆ ABR, UBR

- IETF
 - based on sensitivity to delay
 - GS
 - → intolerant
 - tolerant
 - → BE
 - interactive burst
 - interactive bulk
 - asynchronous bulk

ATM Forum GS subclasses

- Constant Bit Rate (CBR)
 - constant, cell-smooth traffic
 - mean and peak rate are the same
 - e.g. telephone call evenly sampled and uncompressed
 - constant bandwidth, variable quality
- Variable Bit Rate (VBR)
 - long term average with occasional bursts
 - try to minimize delay
 - can tolerate loss and higher delays than CBR
 - e.g. compressed video or audio with constant quality, variable bandwidth

ATM Forum BE subclasses

- Available Bit Rate (ABR)
 - users get whatever is available
 - zero loss if network signals (in RM cells) are obeyed
 - no guarantee on delay or bandwidth
- Unspecified Bit Rate (UBR)
 - like ABR, but no feedback
 - no guarantee on loss
 - presumably cheaper

IETF GS subclasses

Tolerant GS

- nominal mean delay, but can tolerate "occasional" variation
- not specified what this means exactly
- uses controlled-load service
 - book uses older terminology (predictive)
- even at "high loads", admission control assures a source that its service "does not suffer"
- it really is this imprecise!

Intolerant GS

- need a worst case delay bound
- equivalent to CBR+VBR in ATM Forum model

IETF BE subclasses

- Interactive burst
 - bounded asynchronous service, where bound is qualitative, but pretty tight
 - e.g. paging, messaging, email
- Interactive bulk
 - bulk, but a human is waiting for the result
 - e.g. FTP
- Asynchronous bulk
 - junk traffic
 - e.g netnews

Some points to ponder

- The only thing out there is CBR and asynchronous bulk!
- These are application requirements. There are also organizational requirements (link sharing)
- Users needs QoS for other things too!
 - billing
 - privacy
 - reliability and availability

Outline

- Economic principles
- Traffic classes
- Time scales
- Mechanisms
- Some open problems

Time scales

- Some actions are taken once per call
 - tell network about traffic characterization and request resources
 - in ATM networks, finding a path from source to destination
- Other actions are taken during the call, every few round trip times
 - feedback flow control
- Still others are taken very rapidly, during the data transfer
 - scheduling
 - policing and regulation
- Traffic management mechanisms must deal with a range of traffic classes at a range of time scales

Summary of mechanisms at each time scale

- Less than one round-trip-time (cell-level)
 - Scheduling and buffer management
 - Regulation and policing
 - Policy routing (datagram networks)
- One or more round-trip-times (burst-level)
 - Feedback flow control
 - Retransmission
 - Renegotiation

Summary (cont.)

- Session (call-level)
 - Signaling
 - Admission control
 - Service pricing
 - Routing (connection-oriented networks)
- Day
 - Peak load pricing
- Weeks or months
 - Capacity planning

Outline

- Economic principles
- Traffic classes
- Mechanisms at each time scale
 - Faster than one RTT
 - scheduling and buffer management
 - regulation and policing
 - policy routing
 - One RTT
 - Session
 - Day
 - Weeks to months
- Some open problems

Renegotiation

Renegotiation

- An option for guaranteed-service traffic
- Static descriptors don't make sense for many real traffic sources
 - interactive video
- Multiple-time-scale traffic
 - burst size B that lasts for time T
 - for zero loss, descriptors (P,0), (A, B)
 - ♦ P = peak rate, A = average
 - T large => serving even slightly below P leads to large buffering requirements
 - one-shot descriptor is inadequate

Renegotiation (cont.)

- Renegotiation matches service rate to traffic
- Renegotiating service rate about once every ten seconds is sufficient to reduce bandwidth requirement nearly to average rate
 - works well in conjunction with optimal smoothing
- Fast buffer reservation is similar
 - each burst of data preceded by a reservation
- Renegotiation is not free
 - signaling overhead
 - call admission ?
 - perhaps measurement-based admission control

RCBR

- Extreme viewpoint
- All traffic sent as CBR
- Renegotiate CBR rate if necessary
- No need for complicated scheduling!
- Buffers at edge of network
 - much cheaper
- Easy to price
- Open questions
 - when to renegotiate?
 - how much to ask for?
 - admission control
 - what to do on renegotiation failure

Outline

- Economic principles
- Traffic classes
- Mechanisms at each time scale
 - Faster than one RTT
 - One RTT
 - Session
 - Signaling
 - * Admission control
 - Day
 - Weeks to months
- Some open problems

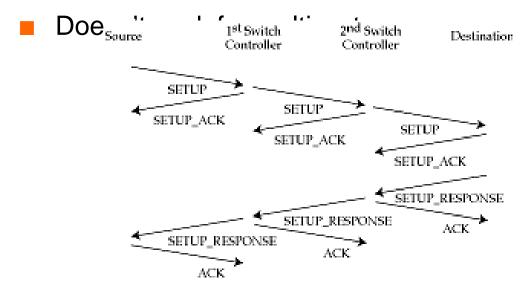
Signaling

Signaling

- How a source tells the network its utility function
- Two parts
 - how to carry the message (transport)
 - how to interpret it (semantics)
- Useful to separate these mechanisms

Signaling semantics

- Classic scheme: sender initiated
- SETUP, SETUP_ACK, SETUP_RESPONSE
- Admission control
- Tentative resource reservation and confirmation
- Simplex and duplex setup



Resource translation

- Application asks for end-to-end quality
- How to translate to per-hop requirements?
 - E.g. end-to-delay bound of 100 ms
 - What should be bound at each hop?
- Two-pass
 - forward: maximize (denial!)
 - reverse: relaz
 - open problem!

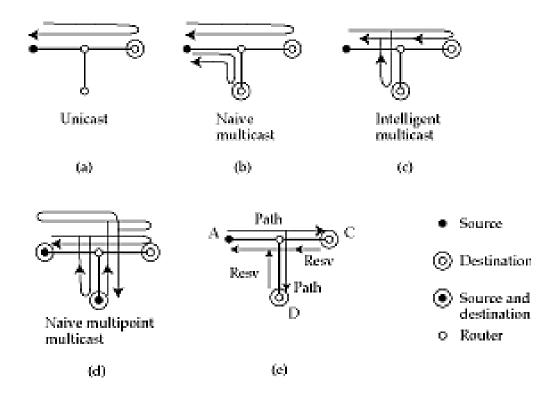
Signaling: transport

- Telephone network uses Signaling System 7 (SS7)
 - Carried on Common Channel Interoffice Signaling (CCIS) network
 - CCIS is a datagram network
 - SS7 protocol stack is loosely modeled on ISO (but predates it)
- Signaling in ATM networks uses Q.2931 standard
 - part of User Network Interface (UNI)
 - complex
 - layered over SSCOP (a reliable transport protocol) and AAL5

Internet signaling transport: RSVP

- Main motivation is to efficiently support multipoint multicast with resource reservations
- Progression
 - Unicast
 - Naïve multicast
 - Intelligent multicast
 - Naïve multipoint multicast
 - RSVP

RSVP motivation



Multicast reservation styles

- Naïve multicast (source initiated)
 - source contacts each receiver in turn
 - wasted signaling messages
- Intelligent multicast (merge replies)
 - two messages per link of spanning tree
 - source needs to know all receivers
 - and the rate they can absorb
 - doesn't scale
- Naïve multipoint multicast
 - two messages per source per link
 - can't share resources among multicast groups

RSVP

- Receiver initiated
- Reservation state per group, instead of per connection
- PATH and RESV messages
- PATH sets up next hop towards source(s)
- RESV makes reservation
- Travel as far back up as necessary
 - how does receiver know of success?

Filters

- Allow receivers to separate reservations
- Fixed filter
 - receive from eactly one source
- Dynamic filter
 - dynamically choose which source is allowed to use reservation

Soft state

- State in switch controllers (routers) is periodically refreshed
- On a link failure, automatically find another route
- Transient!
- But, probably better than with ATM

Why is signaling hard?

- Complex services
- Feature interaction
 - call screening + call forwarding
- Tradeoff between performance and reliability
- Extensibility and maintainability

Outline

- Economic principles
- Traffic classes
- Mechanisms at each time scale
 - Faster than one RTT
 - One RTT
 - Session
 - Signaling
 - Admission control
 - Day
 - Weeks to months
- Some open problems

Admission control

Admission control

- Can a call be admitted?
- CBR admission control
 - simple
 - on failure: try again, reroute, or hold
- Best-effort admission control
 - trivial
 - if minimum bandwidth needed, use CBR test

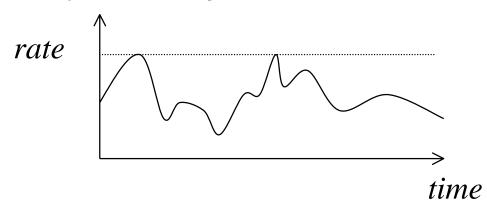
VBR admission control

VBR

- peak rate differs from average rate = burstiness
- if we reserve bandwidth at the peak rate, wastes bandwidth
- if we reserve at the average rate, may drop packets during peak
- key decision: how much to overbook
- Four known approaches
 - peak rate admission control
 - worst-case admission control
 - admission control with statistical guarantees
 - measurement-based admission control

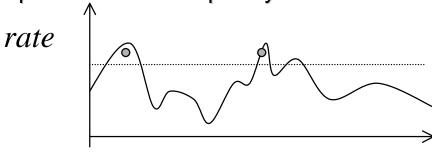
1. Peak-rate admission control

- Reserve at a connection's peak rate
- Pros
 - simple (can use FIFO scheduling)
 - connections get zero (fluid) delay and zero loss
 - works well for a small number of sources
- Cons
 - wastes bandwidth
 - peak rate may increase because of scheduling jitter



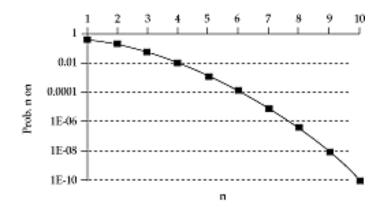
2. Worst-case admission control

- Characterize source by 'average' rate and burst size (LBAP)
- Use WFQ or rate-controlled discipline to reserve bandwidth at average rate
- Pros
 - may use less bandwidth than with peak rate
 - can get an end-to-end delay guarantee
- Cons
 - for low delay bound, need to reserve at more than peak rate!
 - implementation complexity



3. Admission with statistical guarantees

- Key insight is that as # calls increases, probability that multiple sources send a burst decreases
 - sum of connection rates is increasingly smooth
- With enough sources, traffic from each source can be assumed to arrive at its average rate
- Put in enough buffers to make probability of loss low



3. Admission with statistical guarantees (contd.)

- Assume that traffic from a source is sent to a buffer of size B which is drained at a constant rate e
- If source sends a burst, its delay goes up
- If the burst is too large, bits are lost
- Equivalent bandwidth of the source is the rate at which we need to drain this buffer so that the probability of loss is less than I and the delay in leaving the buffer is less than d
- If many sources share a buffer, the equivalent bandwidth of each source decreases (why?)
- Equivalent bandwidth of an ensemble of connections is the sum of their equivalent bandwidths

3. Admission with statistical guarantees (contd.)

- When a source arrives, use its performance requirements and current network state to assign it an equivalent bandwidth
- Admission control: sum of equivalent bandwidths at the link should be less than link capacity

Pros

- can trade off a small loss probability for a large decrease in bandwidth reservation
- mathematical treatment possible
- can obtain delay bounds

Cons

- assumes uncorrelated sources
- hairy mathematics

4. Measurement-based admission

- For traffic that cannot describe itself
 - also renegotiated traffic
- Measure 'real' average load
- Users tell peak
- If peak + average < capacity, admit</p>
- Over time, new call becomes part of average
- Problems:
 - assumes that past behavior is indicative of the future
 - how long to measure?
 - when to forget about the past?

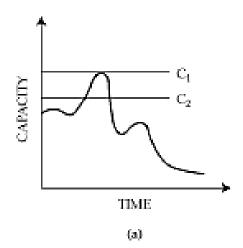
Outline

- Economic principles
- Traffic classes
- Mechanisms at each time scale
 - Faster than one RTT
 - One RTT
 - Session
 - Day
 - Weeks to months
- Some open problems

Peak load pricing

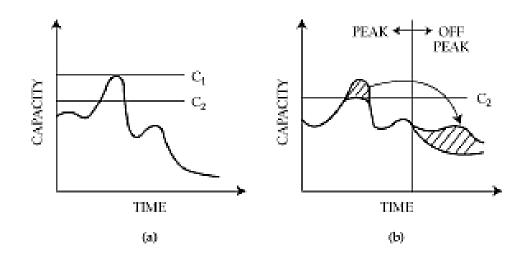
Problems with cyclic demand

- Service providers want to
 - avoid overload
 - use all available capacity
- Hard to do both with cyclic demand
 - if capacity C1, then waste capacity
 - if capacity C2, overloaded part of the time



Peak load pricing

- Traffic shows strong daily peaks => cyclic demand
- Can shift demand to off-peak times using pricing
- Charge more during peak hours
 - price is a signal to consumers about network preferences
 - helps both the network provider and the user



Example

- Suppose
 - network capacity = C
 - peak demand = 100, off peak demand = 10
 - user's utility = -total price overload
 - network's utility = revenue idleness
- Price = 1 per unit during peak and off peak times
 - revenue = 100 + 10 = 110
 - user's utility = -110 -(100-C)
 - network's utility = 110 (C off peak load)
 - e.g if C = 100, user's utility = -110, network's utility = 20
 - if C = 60, user's utility = -150, network's utility = 60
 - increase in user's utility comes as the cost of network's utility

Example (contd.)

- Peak price = 1, off-peak price = 0.2
- Suppose this decreases peak load to 60, and off peak load increases to 50
- Revenue = 60*1 + 50*0.2 = 70
 - lower than before
- But peak is 60, so set C = 60
- User's utility = -70 (greater than before)
- Network's utility = 60 (same as before)
- Thus, with peak-load pricing, user's utility increases at no cost to network
- Network can gain some increase in utility while still increasing user's utility

Lessons

- Pricing can control user's behavior
- Careful pricing helps both users and network operators
- Pricing is a signal of network's preferences
- Rational users help the system by helping themselves

Outline

- Economic principles
- Traffic classes
- Mechanisms at each time scale
 - Faster than one RTT
 - One RTT
 - Session
 - Day
 - Weeks to months
- Some open problems

Capacity planning

Capacity planning

- How to modify network topology, link capacity, and routing to most efficiently use existing resources, or alleviate long-term congestion
- Usually a matter of trial and error
- A more systematic approach:
 - measure network during its busy hour
 - create traffic matrix
 - decide topology
 - assign capacity

1. Measure network during busy hour

- Traffic ebbs and flows during day and during week
- A good rule of thumb is to build for the worst case traffic
- Measure traffic for some period of time, then pick the busiest hour
- Usually add a fudge factor for future growth
- Measure bits sent from each endpoint to each endpoint
 - we are assuming that endpoint remain the same, only the internal network topology is being redesigned

2. Create traffic matrix

- # of bits sent from each source to each destination
- We assume that the pattern predicts future behavior
 - probably a weak assumption
 - what if a web site suddenly becomes popular!
- Traffic over shorter time scales may be far heavier
- Doesn't work if we are adding a new endpoint
 - can assume that it is similar to an existing endpoint

3. Decide topology

- Topology depends on three considerations
 - k-connectivity
 - path should exist between any two points despite single node or link failures
 - geographical considerations
 - some links may be easier to build than others
 - existing capacity

4. Assign capacity

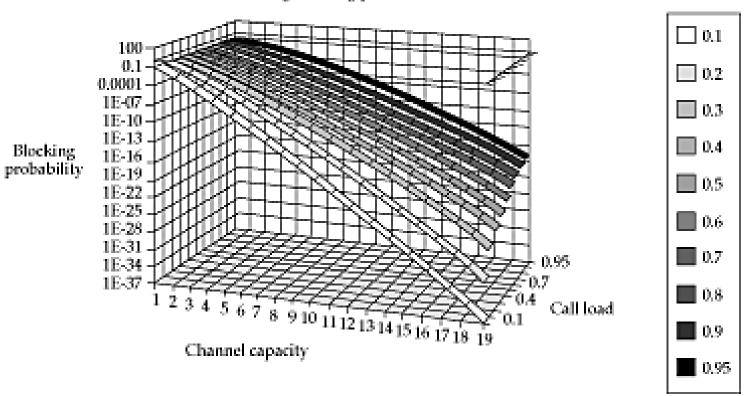
- Assign sufficient capacity to carry busy hour traffic
- Unfortunately, actual path of traffic depends on routing protocols which measure instantaneous load and link status
- So, we cannot directly influence path taken by traffic
- Circular relationship between capacity allocation and routing makes problem worse
 - higher capacity link is more attractive to routing
 - thus carries more traffic
 - thus requires more capacity
 - and so on...
- Easier to assign capacities if routing is static and links are always up (as in telephone network)

Telephone network capacity planning

- How to size a link so that the call blocking probability is less than a target?
- Solution due to Erlang (1927)
- Assume we know mean # calls on a trunk (in erlangs)
- Mean call arrival rate = I
- Mean call holding time = m
- Then, call load A = Im
- Let trunk capacity = N, infinite # of sources
- Erlang's formula gives blocking probability
 - e.g. N = 5, A = 3, blocking probability = 0.11
- For a fixed load, as N increases, the call blocking probability decreases exponentially

Sample Erlang curves





Capacity allocation

- Blocking probability along a path
- Assume traffic on links is independent
- Then, probability is product of probability on each link
- Routing table + traffic matrix tells us load on a link
- Assign capacity to each link given load and target blocking probability
- Or, add a new link and change the routing table

Capacity planning on the Internet

- Trial and error
- Some rules of thumb help
- Measurements indicate that sustained bandwidth per active user is about 50 Kbps
 - add a fudge factor of 2 to get 100 Kbps
- During busy hour, about 40% of potential users are active
- So, a link of capacity C can support 2.5C/100 Kbps users
- e.g. 100 Mbps FDDI ring can support 2500 users

Capacity planning on the Internet

- About 10% of campus traffic enters the Internet
- A 2500-person campus usually uses a T1 (closest to 10 Mbps) and a 25,000-person campus a T3 (close to 100 Mbos)
- Why?
 - regional and backbone providers throttle traffic using pricing
 - e.g. T1 connection to Uunet costs about \$1500/month
 - T3 connection to Uunet costs about \$50,000/month
 - Restricts T3 to a few large customers
- Regionals and backbone providers buy the fastest links they can
- Try to get a speedup of 10-30 over individual access links

Problems with capacity planning

- Routing and link capacity interact
- Measurements of traffic matrix
- Survivability

Outline

- Economic principles
- Traffic classes
- Mechanisms at each time scale
- Some open problems

Some open problems

Six open problems

- Resource translation
- Renegotiation
- Measurement-based admission control
- Peak-load pricing
- Capacity planning
- A metaproblem

1. Resource translation

- Application asks for end-to-end quality in terms of bandwidth and delay
- How to translate to resource requirements in the network?
- Bandwidth is relatively easy, delay is hard
- One approach is to translate from delay to an equivalent bandwidth
 - can be inefficient if need to use worst case delay bound
 - average-case delay usually requires strong source characterization
- Other approach is to directly obtain per-hop delay bound (for example, with EDD scheduling)
- How to translate from end-to-end to per-hop requirements?
 - Two-pass heuristic

2. Renegotiation

- Static descriptors don't make sense for interactive sources or multiple-time scale traffic
- Renegotiation matches service rate to traffic
- Renegotiation is not free- incurs a signaling overhead
- Open questions
 - when to renegotiate?
 - how much to ask for?
 - admission control?
 - what to do on renegotiation failure?

3. Measurement based admission

- For traffic that cannot describe itself
 - also renegotiated traffic
- Over what time interval to measure average?
- How to describe a source?
- How to account for nonstationary traffic?
- Are there better strategies?

4. Peak load pricing

- How to choose peak and off-peak prices?
- When should peak hour end?
- What does peak time mean in a global network?

5. Capacity planning

- Simultaneously choosing a topology, link capacity, and routing metrics
- But routing and link capacity interact
- What to measure for building traffic matrix?
- How to pick routing weights?
- Heterogeneity?

6. A metaproblem

- Can increase user utility either by
 - service alignment or
 - overprovisioning
- Which is cheaper?
 - no one is really sure!
 - small and smart vs. big and dumb
- It seems that smarter ought to be better
 - for example, to get low delays for telnet, we need to give all traffic low delay, even if it doesn't need it
- But, perhaps, we can use the money spent on traffic management to increase capacity!
- Do we really need traffic management?

Macroscopic QoS

- Three regimes
 - scarcity micromanagement
 - medium generic policies
 - plenty are we there yet?
- Example: video calls
- Take advantage of law of large numbers
- Learn from the telephone network